(10)

University of Asia Pacific Department of Civil Engineering Mid Term Examination Fall 2017 Program: B. Sc. Engineering (Civil)

Course Title: Professional Practices & Communication

Course Code: CE 403

Time: 1 hour

Full Marks: 40

[Assume Reasonable Values for Any Missing Data]

SECTION - A

There are TWO questions in this section. Answer any ONE.

- 1. (a) With the help of a flow chart describe the tendering process & Mention the role of the Tender Evaluation committee. (10)
 - (b) In order of priority list the items that form the 'Contract Documents' and mention the situations which may lead to forfeiture of the Tender Security. (10)
- (a) Prepare a standard BOQ for the Mat foundation of a building 40' x 60' in plan. (10)
 (b) Roads and Highways Department is to build a bridge with an estimated cost of BDT 200 crore. The bridge has a total length of 250m with five equal spans of 50m each. Prepare the

Tender Data Sheet (TDS). Include at least five items.

SECTION - B

There are TWO questions in this section. Answer any ONE.

- 3. (a) Define Communication. Describe internal operational and external operational channels of communication with necessary examples. (2+8=10)
 - (b) What are the 7 Cs of effective communication? Briefly explain the issues the message sender should consider for the message to be "considerate". (3+7=10)
- 4. (a) What are the traits of an effective communicator? Explain with necessary examples how communication is affected by differences in Convention of Meaning. (3+7=10)
 - (b) Explain the phases of problem solution in a group. (5)
 - (c) How would you make an effective opening for an oral presentation? (5)

University of Asia Pacific Department of Civil Engineering Mid Semester Examination Fall 2017

Course No: CE 425

Course Title: Structural Engineering X

(Concrete Technology)

Time: 1 Hour Full Marks: 60

Answer any 5 (five) questions out of 6 (six) questions

- 1. What are the advantages of using blended cement (BC)? The long-term strength of BC beyond a couple of months is higher than ordinary cement concrete, explain why?

 (7+5)
- 2. Write causes of segregation of concrete. What are the effects on concrete due to segregation?

 What are the necessary precautions should be taken to avoid segregation?

 (4+4+4)
- 3. Using schematic diagram, explain the mechanism for successful pumping concrete. Describe how to improve the flow of concrete. (7+5)
- 4. Write advantages and disadvantages of ready-mix concrete? Make comparison between transit mixed ready mix and volumetric mixed ready mix. (7+5)
- 5. What is superplasticizer? Describe the effect of superplasticizer on the properties of fresh and hardened concrete. What is the function of air entrained admixture? (2+6+4)
- 6. What do you mean by interfacial transition zone? Describe the effect of microstructure on the strength and durability of concrete.

 (3+9)

University of Asia Pacific Department of Civil Engineering Mid Term Examination Spring 2017

Course Title: Structural Engineering V

Course Code: CE 415

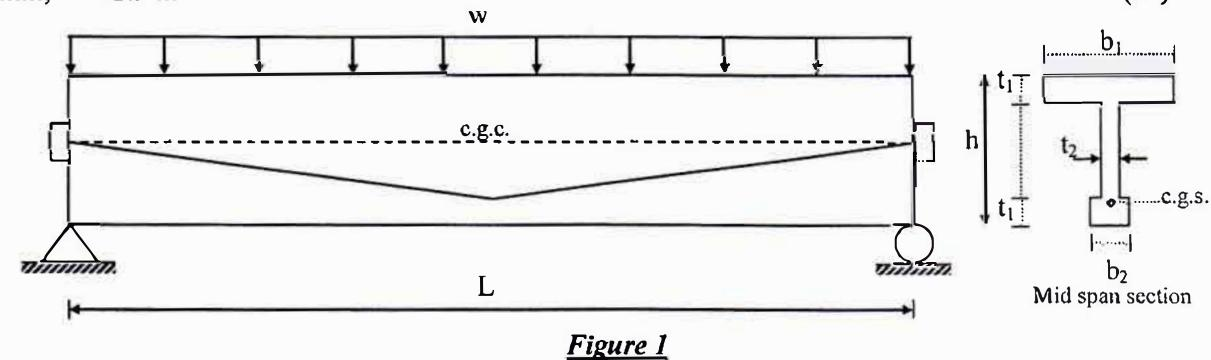
Time: 1 hour

Course Code: CE 415

Full Marks: 60

(Answer any three out of four Questions)

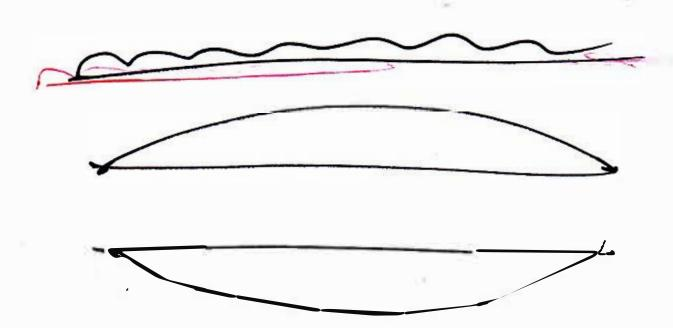
1. A simply supported pretensioned prestressed concrete beam is loaded with a uniform live load of w_{LL} = 53 kN/m excluding it's self-weight as shown in *Figure 1*. Location of prestresseing tendon is also shown at mid span section of the beam which produces an effective prestress of 1620 kN. Calculate extreme fiber stresses by *load balancing method* and show stress distribution at mid span. Given: γ_c = 24 kN/m³; b_1 = 900 mm; b_2 = 270 mm; t_1 = 150 mm; t_2 = 120 mm; t_2 = 120 mm; t_3 = 115 mm; t_4 = 12.9 m. (20)




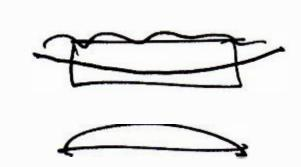
2. a) For the pretensioned prestressed beam shown in <u>Figure 1</u>, check whether the mid span section is cracked or uncracked. (16)

Given, effective prestress in tendon= 1280 kN; c.g.s = 115 mm; uniform load on beam, w= 44.06 kN/m; b_1 = 700 mm; b_2 = 210 mm; t_1 = 150 mm; t_2 = 120 mm; h= 920 mm; L= 13 m; f'_c = 30 MPa.

- b) Write a short note on basic differences between reinforced concrete and prestressed concrete. (4)
- 3. a) Calculate ultimate moment capacity of the section shown in <u>Figure 1</u>. (14) Given: b_1 = 600 mm; b_2 = 200 mm; t_1 = 120 mm; t_2 = 100 mm; t_2 = 100 mm; c.g.s = 105 mm; f'_c = 28 MPa; f_{pu} = 1100 MPa; A_{ps} = 1705 mm².
 - b) Discuss briefly any two time dependent losses of prestressed concrete. (6)
- 4. a) Show variation of steel stresses with load for bonded and unbonded tendons. (8)

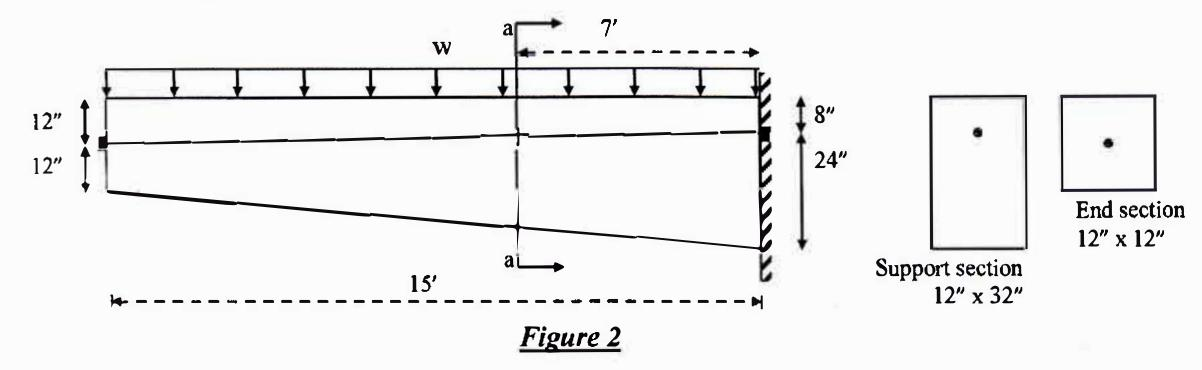






b) Calculate the change of pre-stress due to elastic shortening at section a-a for the pre-tensioned pre-stressed concrete beam shown in *Figure 2*. The beam is subjected to a uniformly distributed load of 2.5 kip/ft including self-weight. (12)

Given: effective pre-stress of steel= 560 kip; f_c = 4.5 ksi; E_s = 29000 ksi.



Formulae CE 415

1.
$$f_c = -\frac{F}{A} \pm \frac{Fey}{I} \pm \frac{My}{I}$$

$$2. \quad f_c = -\frac{F}{A_g} \pm \frac{Fey}{I}$$

$$3. \quad f_c = -\frac{F}{A} \pm \frac{Mc}{I}$$

4.
$$\Delta f_S = n \left[-\frac{F}{A} \pm \frac{Fe^2}{I} \pm \frac{Me}{I} \right]$$

5.
$$ES = K_{es}E_s \frac{f_{cir}}{E_{ci}}$$

6.
$$f_{ps} = f_{pu} \{1 - 0.5 \rho_p \left(\frac{f_{pu}}{f_s'}\right)\}$$

7.
$$\rho_p = \frac{A_{ps}}{hd}$$

8.
$$a = \frac{A_{ps} f_{ps}}{0.85 f'_{c} b}$$

9.
$$\omega_p = \frac{\rho_p f_{ps}}{f'_c} \le 0.30$$

10.
$$M_u = \phi A_{ps} f_{ps} (d - \frac{a}{2})$$

11.
$$A_{pf} = \frac{\{0.85f'_c(b-b_w)h_f\}}{f_{ps}}$$


$$-12. A_w = A_{ps} - A_{pf}$$

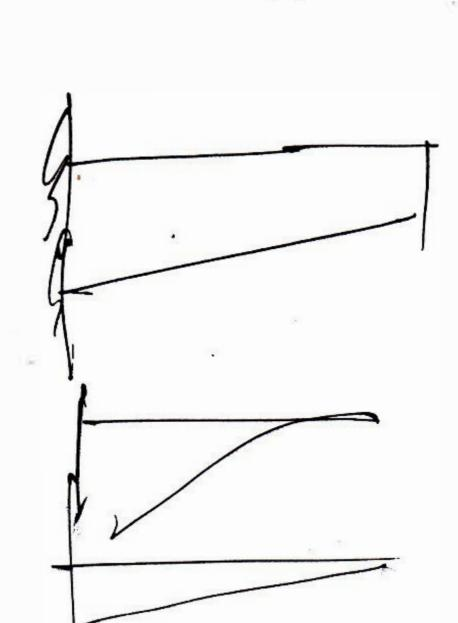
13.
$$\rho_w = \frac{A_w}{b_w d}$$

14.
$$\omega_{pw} = \frac{\rho_w f_{ps}}{f'_c} \le 0.30$$

15.
$$M_u = \phi [A_{pf} f_{ps} \left(d - \frac{h_f}{2} \right) + A_{pw} f_{ps} \left(d - \frac{a}{2} \right)$$







University of Asia Pacific Department of Civil Engineering Midterm Examination Fall 2017

Program: B.Sc. Engineering (Civil)

Course Title: Environmental Engineering III

Course Code: CE 431

Time: 1 hour

Full Marks: 30

Answer any Two (2). Assume data if not available.

1. Define sustainability of solid waste management. (a) [3] Discuss the effect of poor management of solid waste in terms of environmental view [6] (b) point. [3+3]Explain i) Chemical properties of solid waste ii) Proximate analysis (c) 2. What is Life Cycle Analysis (LCA) in solid waste management? [3] (a) What are the strategic options needed to consider in waste minimization at source. Give [6] (b) some examples also. Calculate the size of a storage container with the following data: (c) [6]Number of population need to be served = 50,000 Average rate of waste generation = 5 kg/cap/d Weekly frequency of collection = 3.5Waste density = 150 kg/m^3 . Capacity margin = 50%. 3. Categories the solid waste collection system. Compare the merits and demerits of [3] (a) hauled-container and stationary-container systems of solid waste management. What is source reduction/waste minimization? How can you calculate source reduction? (b) [6] Solid wastes from Farmgate, Dhaka (commercial area) are to be collected using a (c) [6] stationary container collection system. With the following data determine the truck capacity: Container volume = 5 m^3 Container utilization factor = 0.7Average number of containers at each location = 2Collection-vehicle compaction ratio = 3.0Average drive time between container location = 20 minutes Container unloading time = 10 minutes One-way haul distance = 2.5 kmSpeed limit = 56 km/hrTime from garage to 1^{st} container location = 30 minutes

$$T_{scs} = (PT_{scs} + q + m + nx)$$

$$PT_{scs} = C_{suc} + (S-1)(dbc)$$

$$C_{i} = \frac{V_{z}}{V_{s}}$$

$$M_{dc} = \frac{V_{z}}{V_{z}}$$

$$L = \frac{(t_{1} + t_{2}) + M_{dc}(PT_{scs} + q + m + nx)}{1 - W}$$

Number of trips to disposal site per day = 2

Time from last container location to garage = 15 minutes

University of Asia Pacific **Department of Civil Engineering** Mid Semester Examination Fall 2017 Program: B. Sc. Engineering (Civil)

Course Code: CE 433 Course Title: Environmental Engineering IV Time- 1 hour Full marks: 50

	There are THREE questions. Answer all the questions $(20+15+15=50)$. [Assume reasonable data if any]	
1. (a)	Define Environmental pollution.	(3)
(b)	Differentiate between point and non-point sources of pollution. List down the principal sources of any two of the following:	(6)
	i) Oxygen demanding waste; ii) pathogens; iii) nutrients and	
	iv) toxic metals	
(b)	If a water body is manifested with ecosystem upset subjected to mortality and reproductive impairment, which water quality variables should be checked through analysis? Which uses of this water should be prevented?	(4)
	OR	
	Write a short note on Thermal Pollution.	
(c)	For a BOD test, initial DO = 8.67 mg/L. After 5 days, DO = 3.8 mg/L. If dilution factor = 50 and k = 0.22 /day, calculate BOD ₅ , ultimate CBOD and BOD remaining after 5 days.	(7)
2. (a)	List down the effects/problems of any two of the following pollutants in a water body: i) Nutrients; ii) Suspended solids; iii) Heavy metal; iv) persistent organic pollutants	(4)
(b)	Why is cBOD not equal to COD?	(4)
(c)	What are the possible ways of controlling release of P into lakes? State the limitations of Oxygen Sag equation.	(7)
	OR	
	A wastewater treatment plant discharges phosphorus through its effluent in a lake that has surface area of 200 \times 10 ⁶ m ² . The effluent flow rate is 0.5 m ³ /s and its phosphorus	

concentration is 10 mg/L (10 g/m³). The lake is fed by a stream having 30 m³/s of flow with no phosphorus. If the phosphorus settling rate is 10 m/year and the phosphorous concentration in the lake is 0.053 mg/L, what should be the loading of phosphorus to keep the average lake concentration below 0.01 mg/L?

3. (a) What are the factors affecting self-purification capacity of streams?

(5)

OR

What measures should be taken to protect groundwater?

(b) Which are the criteria air pollutants? Define AQI.

(5)

OR

Discuss any two particle deposition mechanisms in human body.

(c) List down the terms that are used to describe particulate matter (PM). What are the major effects of SO_x ? (5)

OR

Show the simplified atmospheric nitrogen cycle in a schematic. What are the major effects of NOx?

Given Formula:

$$BOD_{\mathfrak{m}}$$
 . $V_{\mathfrak{m}} = BOD_{w}.$ $V_{w} + BOD_{d}.$ V_{d}

$$BOD_t = L_0 (1-e^{-kt})$$

$$P = \frac{S}{Q + \nu_s \cdot A}$$

University of Asia Pacific Department of Civil Engineering Mid Term Examination Fall 2017 Program: B.Sc. Engineering (Civil)

Course Title: Environmental Engineering VIII (GIS)

Time- 1 hour

Part A: Answer any 1 (ONE) from the following 2 (TWO) questions (15*1 = 15)

- 1. a. What do you understand by geographic information? What are the key components of GIS? How do you use GIS for decision support? (2+1+2)
 - b. Show the concept of vector and raster data type with diagram. Write down the limitations of raster data structure. (3+2)
 - c. Name six areas of raster GIS application. Write short notes on the following two:
 - i. Geographic coordinate systems

(2+1.5*2)

Course Code: CE 531

Full marks: 35

ii. ArcGIS desktop module

- 2. a. Name the methods for digitizing spatial information. Describe the heads up digitizing process. Which method is an easy to use tool to convert a raster to a vector? (1+3+1)
 - b. Write down the projection properties. What are the parameters for the classification of map projection? Name the two projection systems mostly used in Bangladesh? (2+2+1)
 - c. Name any four digitizing errors with diagram. Write short notes on the following two:
 - i. Thematic data

(2+1.5*2)

ii. Coordinate Transformation

Part B: Answer the following three questions (3.5+11+5.5=20)

3. Answer the following questions in one line.

(1.5+1+1)

- a. What are ArcView, Arc Info, and Arc Editor?
- b. What features are contained in 'Status' area?
- c. Name the two statistics you need to check to correct/ minimize the error during georeferencing.

You have been provided shape files of Ward 19 (Gulshan area) of Dhaka City Corporation (DCC). Answer Question 4 and 5 using this dataset with mentioned shp. files. As your answer, write down the steps you followed, and provide necessary screenshots to support your answer.

(assume all the units in meter)

4. Answer the following questions.

(1+3+3+4)

- a. Add feature water body. Create two different shp. files of 'Banani lake' and 'Gulshan lake'.
- b. Add features f_path, grave, and green_spc. Find out the total area of the following features: i. Footpath, ii. Graveyard, and iii. Open/green space of Gulshan area.
- c. Add feature slum. Find the total slum area in Gulshan.
- d. Add *bld_storied* and *rail line*. Identify the buildings that are within 50 meter distance from the rail line. Also, show the classification of these rail line adjacent buildings based on the no. of floors as follows. [Use **BLD_T** field to find the no. of floors]

1 to 3 storied buildings	9 to 10 storied buildings
4 to 6 storied buildings	Semi pucca (consider 58 and 77 as semi pucca)
7 to 8 storied buildings	Slum area (consider 500 as slum area)

Show the final screenshot as output.

- 5. Perform the following tasks using **bld_storied** feature. [Use **BLD_T** field] (1.5+2+2)
 - a. What is the total number of buildings in Gulshan that are:
 - i. Under construction (code 100)
 - ii. Semi pucca (code 77)
 - iii. Kutcha (code 76)
 - b. Prepare a map showing the classification of building floors as follows. Exclude code 58 (void), code 76 (kutcha), code 77 (semi pucca), 100 (under construction), and 500 (slum).

1 to 6 storied buildings	16 to 20 storied buildings
6 to 10 storied buildings	More than 20 storied
10 to 16 storied buildings	

c. Consider buildings with 7 to 28 storied as high rise. Calculate the total building area of each building. Provide the final screenshot as your answer.

University of Asia Pacific Department of Civil Engineering Mid Term Examination Fall 2017

Program: B.Sc. Engineering (Civil)

Course Title: Environmental Engineering VII	Course Code: CE 531(B
Course Title. Environmental Engineering vii	Course code. CE 331(B
Time- 1 hour	Full marks: 50
	following questions y missing value)
1. Write down answers of the following	questions [10*2=20]
(a) Suppose the arc catalogue winder project, from where you can get	ow is not visible in your ArcMap that back?
(b) You are not being able to edit and clicked the option start editing.	ny feature even though you have How can you do that?
(c) Write down six Geo-processing	g operators.
(d) What is choropleth map? Write	down the steps of its formation.

Show the path of labels in GIS. **(e)** Show the path of Graduated symbols in GIS. **(f)** Where is the create Graph option in GIS. (g) What are the components of GIS? (h) Suppose you have the number of male, female and children. (i) What should you do to get the total population? You want to add particular location of some entities. What should (j) be the add field type?

Road map of ward 35 has been given. Prepare a shape file of Secondary <u>3.</u> [10] road from the given file. Now select the buildings which are less than or equal to 12 storied. Classify the building according to their use. Label the building with storied number. Now due to some emergency incident you need to extend your secondary road by 10 m on each side.do you think this decision will disturb the existing buildings (which you have selected)for this extension? Geo reference the Image given in your exam folder. <u>4.</u> [5] <u>5.</u> Soil pattern of Bangladesh (shape file) is given. What are the common soil [3+3] types of Sylhet District and Chitagong District. Select the Chittagong district soil pattern and create a map of it. Export the map. <u>6.</u> You need to create a file geodatabase for a system running with four [4] operators. you need to input their name, their age, their birthplace, their birthweight. How many feature class do you need for that? Which co-ordinate system you will choose for that? please show the necessary steps.

University of Asia Pacific Department of Civil Engineering Mid Term Examination Fall 2017 Program: B. Sc. Engineering (Civil)

Course Title: Structural Engineering VI (Design of Steel Structures)

Time: 1 hour

Course Code: CE 417

Full Marks: 30

Answer all 03 (Three) questions

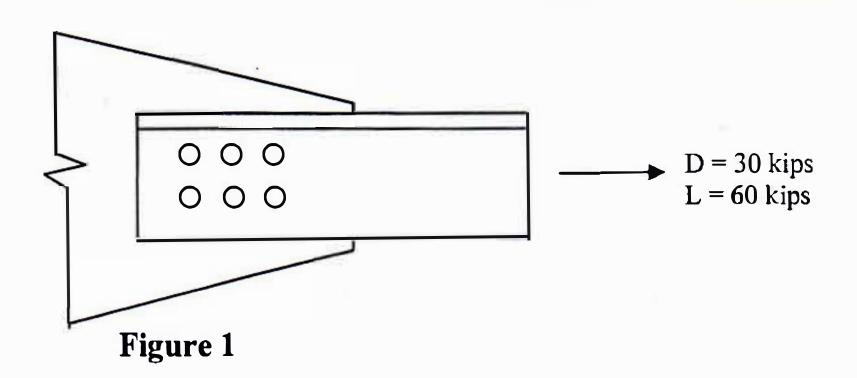
[Assume Reasonable Values for Any Missing Data]

1. (a) State the relative advantages of structural steel compared to R.C.C.

(3)

(b) Select the lightest unequal-leg angle tension member 18 feet long to resist a service dead load of 30 (7) kips and a service live load 60 kips. Use A36 steel (F_u= 58 ksi). The connection is shown in Figure 1.
 It shall be connected to a gusset plate using 6 nos. 3/4- in dia, bolts in two rows as shown. Neglect block shear failure mode and follow LRFD principle. Assume U=0.8 and preferable L/r ≤ 300.

Shape	$A_g (in^2)$	r _x (in)	r _y (in)	r _z (in)
L6×4×9/16	5.31	1.90	1.14	0.861
L6×4×1/2	4.75	1.91	1.14	0.864
L6×4×7/16	4.18	1.92	1.15	0.867
L6×4×3/8	3.61	1.93	1.16	0.870

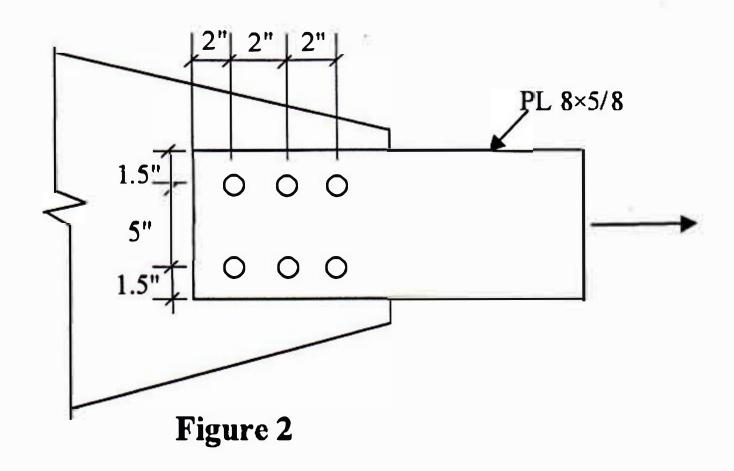


- 2. (a) What are the types of steel shapes based on process of forming? Compare between them. (Relevant (3) sketches are necessary)
 - (b) Investigate the tension capacity of the plate PL 8×5/8 attached to a gusset plate with six bolts as (7) shown in Figure 2. Consider block shear mode only and assume uniform tension stress. The material is A36 (F_u= 58 ksi) and bolts are 3/4- in dia. with standard holes. Use both ASD and LRFD methods.

 Block shear capacity: Nominal strength

$$R_n = 0.6F_yA_{gv} + U_{bs}F_uA_{nt}$$

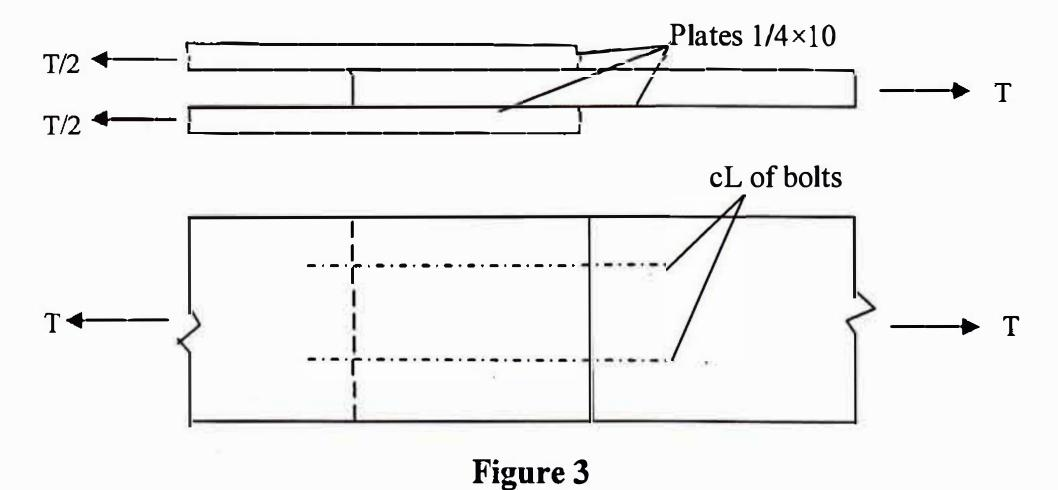
$$R_n = 0.6F_uA_{nv} + U_{bs}F_uA_{nt}$$



- 3. (a) What is residual stress? What are the sources of residual stress? Describe with neat sketches. (3)
 - (b) Determine the number of 3/4-in dia A325 bolts (F_y=90 ksi, F_u= 120 ksi) in standard holes and show (7) neat sketch of the bolted connection required to carry 10 kips dead load and 40 kips live load on the plates shown in **Figure 3** if A36 steel is used(F_u= 58 ksi). Assume the portion of double lap splice is a bearing type connection with **threads excluded from the shear planes** and a **double row of bolts** is used. Use AISC-LRFD method and **ignore block shear mode**.

Nominal strength, $R_n = F_{nv} m A_b$ (shear)

$$R_n = 1.2L_c t F_u \le 2.4 F_u dt$$
 (bearing)



University of Asia Pacific Department of Civil Engineering Midterm Examination Fall 2017 Program: B.Sc. Engineering (Civil)

Course code: CE 437

Course title: Environmental Engineering VI (Environmental Management)

Sime: 60]	Minutes Total marks: 2	<u>20</u>
Answer a	ll questions	
1.	Assess the relationship between ecosystem, environment and biodiversity.	2.5
2.	Explain the following: i) Environmental Management; ii) Tundra Biome; v) Environmental Impact Assessment; iv) ISO 14001; v) Biomass.	5
3.	Explain (with conceptual diagram) how increasing diversity can stabilize ecosystem functioning.	4
4.	What are the differences between goal, aim and objective? How can you set SMART environmental objectives for an organization?	2+
5.	According to the Kigali Amendment (2016) to the Montreal Protocol on Substances that deplete the Ozone Layer, what are the phase down schedule of HFCs for developing countries (Group 1).	2.5
6.	Explain greenhouse effect.	2